

Are My Windows to Blame?

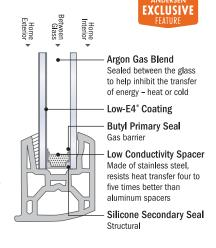
Windows do not cause condensation and, at the same time, can't eliminate condensation. Your windows are alerting you to excess humidity trapped in your home, telling you when you need to reduce the moisture level.

Renewal by Andersen® windows are energy efficient and help provide a tight barrier between the temperature and conditions of the exterior of your home from that of the inside.

The Role of a Window

Tighter modern windows help reduce air leaks, which limit ventilation and trap moisture. But tight windows also help reduce heating costs and limit drafts. Modern windows with special glass may even reduce condensation problems because the glass temperature remains higher.

If your old windows were drafty, those cracks did more than just let in the wind – they allowed excess moisture to escape outdoors. Your new windows are better insulated, so indoor humidity can't escape.





The moisture that suddenly appears

in cold weather on the interior or exterior of window and patio door glass can block the view, drip, or freeze on the glass. It can be an annoyance.

While it may seem natural to blame the windows or doors, interior condensation is really an indication of excess humidity in the home.

Exterior condensation, on the other hand, is a form of dew; the glass simply provides a surface on which moisture can condense.



What Is Condensation?

Condensation appears when warm, moist air comes into contact with cooler surfaces, like your window glass on a cold, winter day. That's true with even the best-performing windows.





Although condensation is most common during winter, it can occur whenever warm, moist air encounters a cold surface. That's why your iced tea glass sweats during the summer. The glass is cold and condensation forms when warmer, moist air comes into contact with it.

Diagnosing Excess Humidity

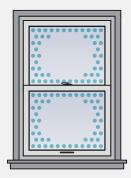
The important thing to realize is that if humidity is causing window condensation, it may also be causing problems elsewhere in the home.

SIGNS OF TOO MUCH MOISTURE

- Sweating pipes
- A damp feeling
- Warped wooden surfaces
- Mold or mildew on surfaces
- Musty odors
- Cracking, peeling, or blistering paint on the interior or exterior
- Staining or discoloration of interior surfaces

Indoor Humidity's Effect on Condensation

Excessive humidity is the cause of most window condensation. As the outside temperature drops, the window glass temperature also drops. When moist air comes into contact with the cold, glass pane, the



moisture condenses and forms water droplets.

Determining when the condensation will occur and preventing it depends on the energy efficiency of the window, the relative indoor humidity of the home, and the exterior and interior temperature.

Sources of Indoor Moisture


Everyday living generates a surprising amount of indoor moisture. Cooking three meals a day adds eight or ten cups of water into the air. Each shower contributes another cup. Every activity that uses water adds moisture.

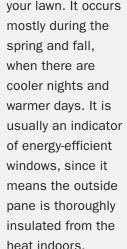
Regardless of its cause, the moisture's source doesn't have to be where the condensation occurs. Vapor pressure can actually force moisture through plaster, wood, brick, and cement.



Managing Exterior Moisture

Condensation on the outside of a window is the same as dew on











While wood and fiberglass windows may require regular maintenance to combat the effects of condensation, Renewal by Andersen® replacement windows are made with Fibrex® material, a revolutionary composite that provides exceptional resistance to rot and fungal growth.1

ources:

ASHRAE Handbook of Fundamentals 1999 American Society of Heating, Refrigerating and Air-Conditioning Engineers, Inc. (ASHRAE)

1791 Tullie Circle NE Atlanta, GA 30329 www.ashrae.org

Builders Guide

Energy and Environmental Building Association (EEBA) 6520 Edenvale Boulevard, Suite 112 Eden Prairie, MN 55346 www.eeba.org

Building Science Corporation 70 Main Street Westford, MA 01886 www.buildingscience.com

Cold Climate Housing Center University of Minnesota 203 Kaufert Laboratory 2004 Folwell Avenue Saint Paul, MN 55108

Residential Windows - A Guide to New Technologies and Energy Performance Edition #1 and #2 Carmody, et al.

Seacor Environmental Engineering 3433 Broadway Street NE, Suite 150 Minneapolis, MN 55413

University of Minnesota Department of Environmental Health and Safety

Minneapolis, MN 55455 www.dehs.umn.edu

Window & Door Manufacturers Association (WDMA) 1400 East Touly Avenue, Suite 470 Des Plaines, IL 60018 www.wdma.com

Environmental Health and Engineering 180 Wells Avenue, Suite 200 Newton, MA 02459

Cardinal IG 12301 Whitewater Drive Minnetonka, MN 55343

How to Save Money by Insulating Your Home Federal Energy Administration c/o Department of Energy James Forrestal Building 1000 Independence Avenue SE Washington, DC 20585

Michaud, Cooley, Erickson and Associates, Inc., Consulting Engineers 333 S 7th Street, Suite 1200 Minneapolis, MN 55402

Moisture Condensation (University of Illinois Building Research Council Circular F6.2) University of Illinois at Urbana-Champaign Building Research Council I E Saint Mary's Road Champaign, IL 61820

National Fenestration Rating Council (NFRC) 8484 Georgia Avenue, Suite 20 Silver Spring, MD 20910 www.nfrc.org

Efficient Windows Collaborative (EWC) Alliance to Save Energy 1850 M Street NW, Suite 600 Washington, DC 20036 www.efficientwindows.org

Energy Star Programs United States DOE and EPA www.energystar.gov

Tips for Reducing Humidity in the Home

Vent all gas appliances, such as clothes dryers and exhaust fans, to the outside.

Cover the earth in the crawl space with a good vapor barrier.

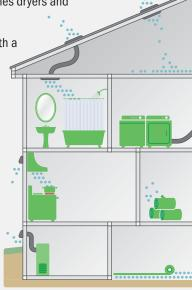
Run an over-the-range exhaust fan when you cook.

Avoid storing firewood indoors.

Ventilate your attic and crawl space.

While bathing, run a bathroom exhaust fan until the mirror is clear.

If you have a forced-air furnace, contact your heating and air-conditioning specialist for guidance in ensuring your home is properly ventilated.



Measuring Indoor Humidity



You can use humidity-measuring instruments called hygrometers, inexpensive tools that can be purchased at most hardware stores. Many of today's new programmable thermostats also include controls for humidifiers and dehumidifiers. Remember that humidity levels quoted in weather reports indicate outdoor humidity. They have little bearing on your home's humidity level.

Outside	20°	10°	0°	-10°	-20°	below
Air Temperature (°F)	to 40°	to 20°	to 10°	to 0°	to -10°	-20°
Maximum Recommended	up to	up to	up to	up to	up to 20%	up to
Indoor Humidity Level	40%	35%	30%	25%		15%

Based on engineering studies at 70° F, conducted at the University of Minnesota Laboratories.

Humidity levels above these are not recommended unless special provisions are taken in building construction.

If higher relative humidity levels are required because of special interior environmental conditions, the window manufacturer should be consulted.

Window and Door Replacement from a Company You Can Trust™

Don't just take our word for it. Renewal by Andersen has long been committed to environmentally responsible products and manufacturing methods. Our efforts have been acknowledged by leading organizations with some of the most rigorous standards in the United States.









Questions?

We're here to help. Please contact your local Renewal by Andersen retailer.



The Better Way to a Better Window®